

ProteoCompanion User Guide

April 2019



مؤسسة مستشفى سرطان الأطفال-مصر

Children's Cancer Hospital Foundation - Egypt

Introduction

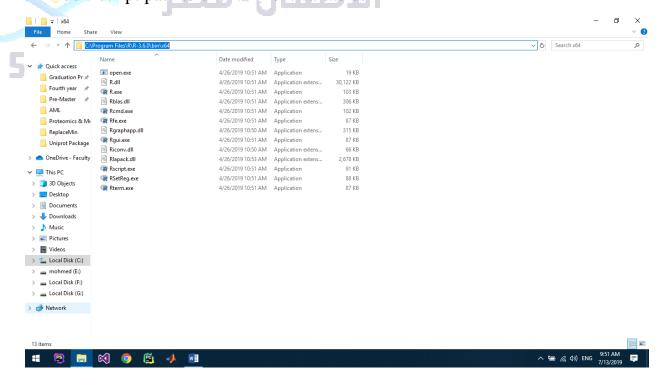
This document describes how to use proteocompanion version 1.0.0 software that will combine multiple columns of tab delimited text files based on unique identifier in the second index of file.

Software Requirements

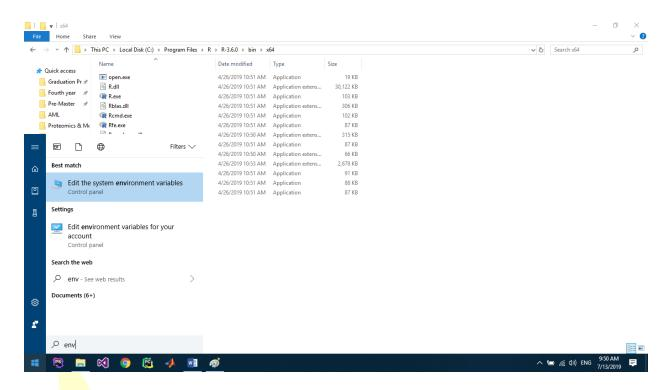
- OPERATING SYSTEM
 - This software is compatible with Microsoft Windows XP with SP3, Windows XP Professional with SP2 64-bit system, Windows 7 SP1 64-bit system and Microsoft windows server 2008 standard.
- R programming language

Installation

Add Rscript path to environment variables



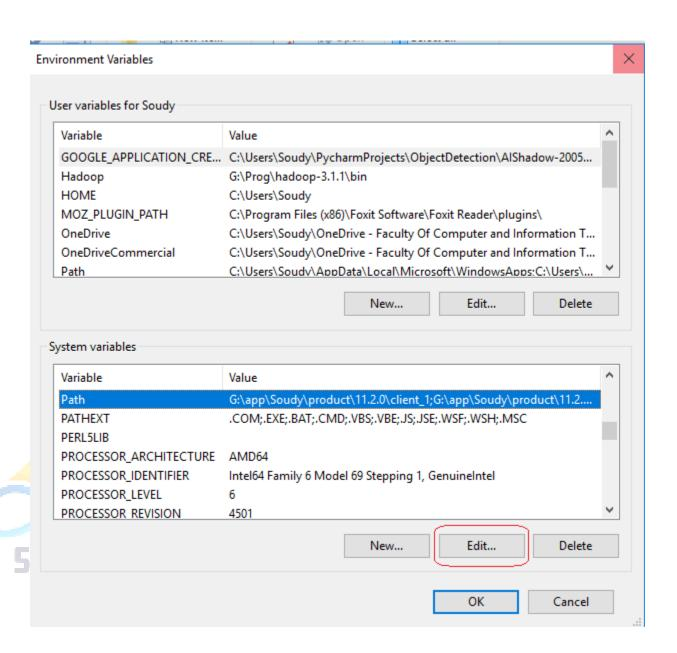
مؤسسة مستشفب سرطان

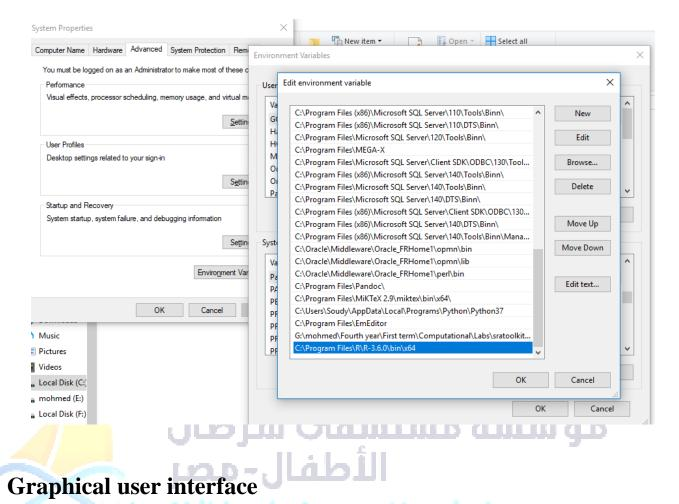




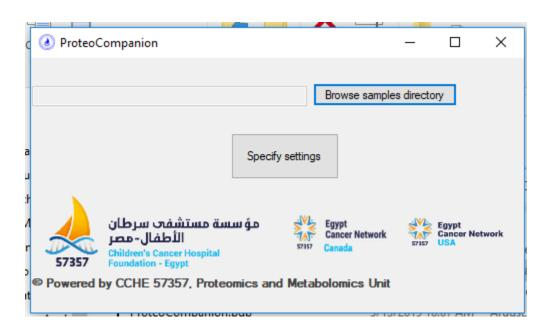
مؤسسة مستشفى سرطان الأطفال-مصر

Children's Cancer Hospital Foundation - Egypt

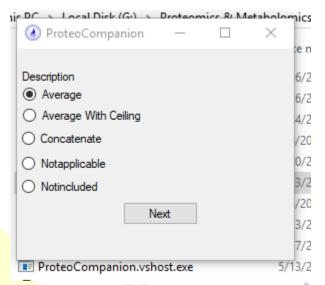




1. User will be asked to enter path of directory containing sub-directories containing reports to be combined.



2. Another window will open after user clicks specify settings button, user will be asked to select which operation to perform on the data columns (Average, Average with ceiling) are allowed for numeric columns only.



- 3. Companion will combine files within the same sub-directory into one file based on user-defined selections.
- 4. Once process is finished software will show message done.

7357 Children's Cancer Hospita Foundation - Egypt