

## ProteoSelector User Guide

April 2019



مؤسسة مستشفت سرطان الأطفال-مصر Children's Cancer Hespital

Children's Cancer Hospital Foundation - Egypt

#### Introduction

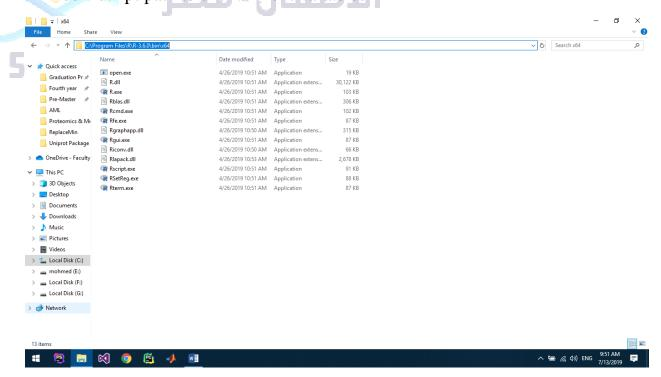
This document describes how to use ProteoSelector version 1.0.0 software that will select multiple columns of tab delimited text files based on unique identifier in the second index of file.

### **Software Requirements**

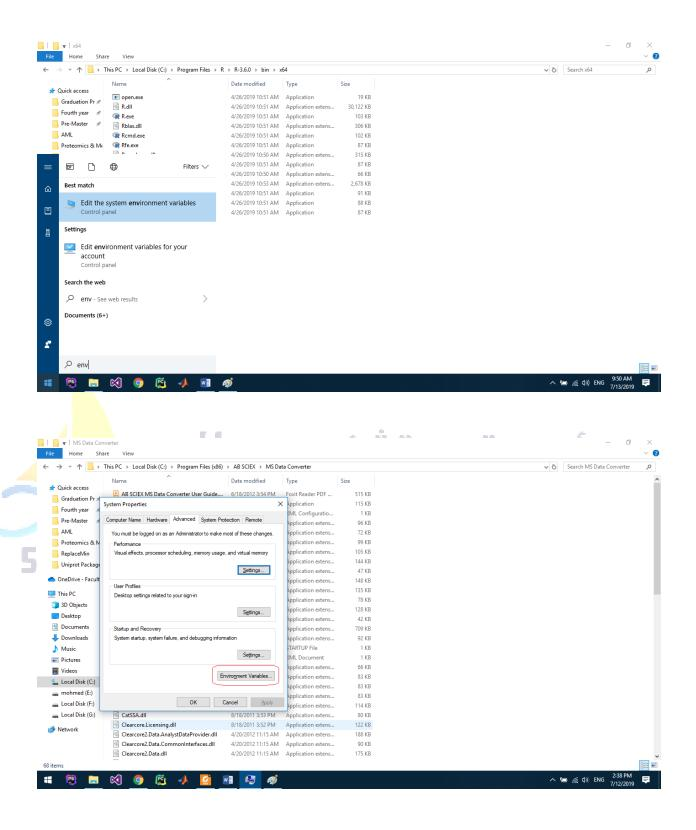
- OPERATING SYSTEM
  - This software is compatible with Microsoft Windows XP with SP3, Windows XP Professional with SP2 64-bit system, Windows 7 SP1 64-bit system and Microsoft windows server 2008 standard.
- R programming language

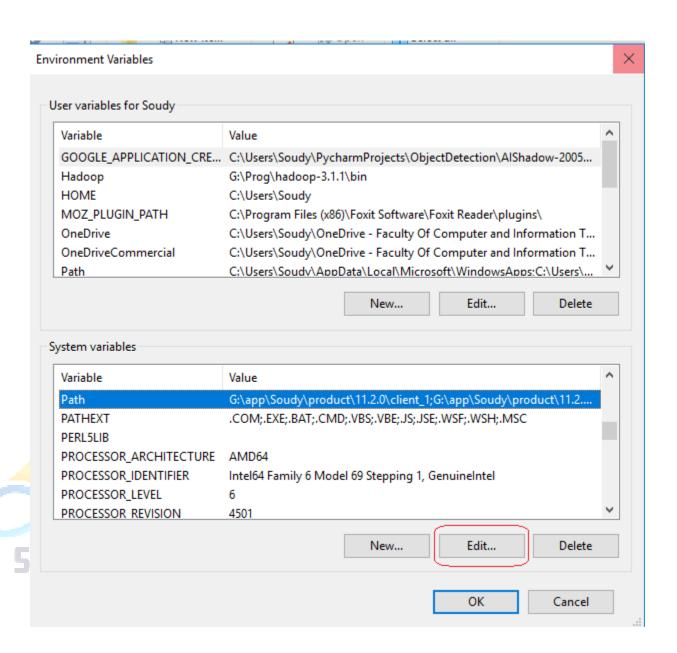
#### **Installation**

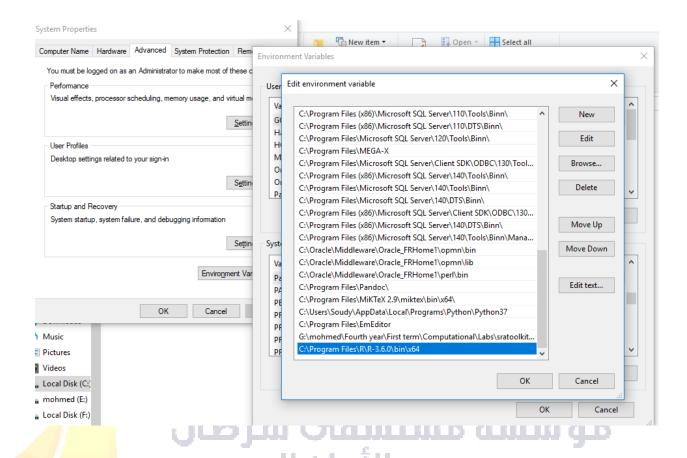
• Add Rscript path to environment variables



مؤسسة مستشفب سرطان







# Graphical user interface

1. User will select the reports type text or csv format are acceptable.



2. User will be asked to enter path of directory contains sub-directories contain reports and enter index of selected column(s) comma separated for more than one column (Column will be selected based on unique column in first index).

<u> </u>			
ProteoSelector	_		×
Browse	Reports	directory	
Specify index of Column to be selected			
Run			
عرف مستشفت سرطان مولاً Egypt Cancer Network  Children's Cancer Hospital Foundation - Egypt	TAP	Egypt Cancer Netwo USA	ork
© Powered by CCHE 57357, Proteomics and Metabolomics Unit			

3. Once process is finished software will show message done.

